


ANNUAL REPORT





TO THE

IDAHO PUBLIC

UTILITIES COMMISSION

FOR THE

YEAR ENDED 2016

ANNUAL REPORT FOR WATER UTILITIES TO THE IDAHO PUBLIC UTILITIES COMMISSION FOR THE YEAR ENDING

COMPANY INFORMATION

			10 m 11
1 Give full na	ame of utility	Tetoy Water & Server Compa	ny, LLC
Telephone	Area Code ()	208-354-0256	
E-mail add	ress	Toton WS & Silverstar. C	om
2 Date of Org	ganization	4/12/12	
3 Organized	under the laws of the state of	Jolaho	
4 Address of	Principal Office (number & street)	3940 Grand Street	
5 P.O. Box (i	f applicable)	Po Dox 784	
6 City		Driggs	
7 State		Idaho	
8 Zip Code		83422	
9 Organizatio	on (proprietor, partnership, corp.)	LLC	
10 Towns, Cou	unties served	Teron	
11 Are there a	iny affiliated companies?	po	
lf yes, atta	ch a list with names, addresses	& descriptions. Explain any services	
provided to	o the utility.		
12 Contact Info	ormation	Name	Phone No.
President (Owner)	by tinavdi	208-354-025
Vice Presid	lent		
Secretary			
General Ma	anager		
Complaints	or Billing		
Engineering	a		
Emergency	9		
	-		
Accounting	v Service		
-	v Service	ear or any additions/deletions made	
13 Were any w	v Service	rear or any additions/deletions made	>
13 Were any w to the servic If yes, attac	v Service vater systems acquired during the y ce area during the year?	10	2
13 Were any w to the servic If yes, attac provided to	v Service vater systems acquired during the y ce area during the year? ch a list with names, addresses &	& descriptions. Explain any services	2
13 Were any w to the servic If yes, attac provided to 14 Where are	v Service vater systems acquired during the y ce area during the year? ch a list with names, addresses a o the utility.	& descriptions. Explain any services	>
13 Were any w to the servic If yes, attac provided to 14 Where are	vater systems acquired during the y ce area during the year? ch a list with names, addresses a o the utility. the Company's books and records a reet Address	& descriptions. Explain any services	2
13 Were any w to the servic If yes, attac provided to 14 Where are Str	vater systems acquired during the y ce area during the year? ch a list with names, addresses a o the utility. the Company's books and records b reet Address	& descriptions. Explain any services	2

٩

Page 1

	NAME:	Toton Water &	Sewer			
		COMPANY INFO	RMATION (Cont	.)		
		For the Year Endeo	3011			
15	Is the s	ystem operated or maintained under a		Yes		
		service contract?	T		C	T
16	If yes:	With whom is the contract?	Icton Ma	anagement	Services,	14C,
		When does the contract expire?		123/17	10	
		What services and rates are included?	All ope	vations &	Administ	ration
		r purchased for resale through the syste Name of Organization	m?	NO		
10	n yes.	-			-	
		Name of owner or operator				
		Mailing Address				
		City State				
		Zip				
		Σip		Gallons/CCF	\$Amount	
		Water Purchased			φAnount	
19	Has any	v system(s) been disapproved by the			N	
	indo any	Idaho Division of Environmental Quality	/?	NO		
	If ves. a	attach full explanation				
20		Idaho Division of Environmental Quality	/			
		recommended any improvements?		Do		
	lf yes, a	attach full explanation				
21	-	of Complaints received during year con	cerning:			
		Quality of Service	C	\mathcal{O}		
		High Bills		Ø		
		Disconnection		Ø		
22	Number	of Customers involuntarily disconnected	d	ϕ		
23	Date cu	stomers last received a copy of the Sum	nmary	/ 1		
		of Rules required by IDAPA 31.21.01.7	01?	3/1/16		
	Attach a	a copy of the Summary				
24	Did sign	ificant additions or retirements from the				
		Plant Accounts occur during the year?		NO		
	lf yes, a	ttach full explanation				
	and an	updated system map				

,'

Icton Water & Science

REVENUE & EXPENSE DETAIL 2016 For the Year Ended ACCT # DESCRIPTION **400 REVENUES** 1 460 **Unmetered Water Revenue** 3 2 461.1 Metered Sales - Residential 3 461.2 Metered Sales - Commercial, Industrial 4 462 **Fire Protection Revenue** 5 464 Other Water Sales Revenue 6 465 Irrigation Sales Revenue 7 466 Sales for Resale 44,617 400 Total Revenue (Add Lines 1 - 7) 8 (also enter result on Page 4, line 1) Booked to Acct # 9 * DEQ Fees Billed separately to customers 982 ** Hookup or Connection Fees Collected Booked to Acct # 10 Booked to Acct # 11 ***Commission Approved Surcharges Collected 401 OPERATING EXPENSES 12 601.1-6 Labor - Operation & Maintenance 601.7 Labor - Customer Accounts 13 601.8 Labor - Administrative & General 14 15 603 Salaries, Officers & Directors 604 **Employee Pensions & Benefits** 16 610 17 **Purchased Water** 615-16 Purchased Power & Fuel for Power 18 284 19 618 Chemicals 20 620.1-6 Materials & Supplies - Operation & Maint. 52 21 620.7-8 Materials & Supplies - Administrative & General 22 631-34 Contract Services - Professional DUD 26 635 23 Contract Services - Water Testing 24 636 Contract Services - Other 616 25 641-42 Rentals - Property & Equipment 26 650 Transportation Expense 3.419 27 656-59 Insurance 660 28 Advertising 29 666 Rate Case Expense (Amortization) 667 30 Regulatory Comm. Exp. (Other except taxes) 670 31 **Bad Debt Expense** 707 Allasz, 91,183 KIN 675 32 Miscellaneous Total Operating Expenses (Add lines 12 - 32, also enter on Pg 4, line 2) 33

NAME:

Name: Teton Water & Server

	ACCT #	For Year Ended	
1	<u>ACC17</u>	Revenue (From Page 3, line 8)	144,617
2		Operating Expenses (From Page 3, line 33) 91, 183	11(,007
3	403	Depreciation Expenses (Horn Fage 6, Inte 66)	
4	405	Amortization, Utility Plant Aquisition Adj.	
	400	Amortization Exp Other	
5	407	Regulatory Fees (PUC) 2-6 C	
6			
7	408.11	Property Taxes	
8		Payroll Taxes Other Taxes (list) DEQ Fees	
9A	400.13	Other Taxes (list) DEQ Fees	
9B 9C			
9D			
10	409.10	Federal Income Taxes	
11	409.11	State Income Taxes	
12		Provision for Deferred Income Tax - Federal	
13	410.11	Provision for Deferred Income Tax - State	
14	411	Provision for Deferred Utility Income Tax Credits	
15	412	Investment Tax Credits - Utility	
16		Total Expenses from operations before interest (add lines 2-15)	99.068
17	413	Income From Utility Plant Leased to Others	
18	414	Gains (Losses) From Disposition of Utility Plant	
19		Net Operating Income (Add lines 1, 17 &18 less line 16)	45.549
20	415	Revenues, Merchandizing Jobbing and Contract Work	
21	416	Expenses, Merchandizing, Jobbing & Contracts	
22	419	Interest & Dividend Income	
23	420	- Allowance for Funds used During Construction	
24	421	Miscellaneous Non-Utility Income	
25	426	Miscellaneous Non-Utility Expense	
26	408.20	Other Taxes, Non-Utility Operations	
27	409-20	Income Taxes, Non-Utility Operations	
28		Net Non-Utility Income (Add lines 20,22,23 & 24 less lines 21,25,26, & 27)	
29		Gross Income (add lines 19 & 28)	45.549
30	427.3	Interest Exp. on Long-Term Debt	17 39.5
31	427.5	Other Interest Charges	2
32		NET INCOME (Line 29 less lines 30 & 31) (Also Enter on Pg 9, Line 2)	28,152
		법, 실망, 정말 가지는 것이 없다. 그는 것은 정말 것은 것을 못 같이 말했다.	

Eton Water & Scien Name:

ACCOUNT 101 PLANT IN SERVICE DETAIL

For Year Ended 20(U

	SUB		Balance Beginning	Added During	Removed During	Balance End of
	ACCT	# DESCRIPTION	of Year	Year	Year	Year
1	301	Organization				
2	302	Franchises and Consents				
3	303	Land & Land Rights	300,000			300.000
4	304	Structures and Improvements	-			
5	305	Collecting & Impounding Reservoirs	-			
6	306	Lake, River & Other Intakes				
7	307	Wells				
8	308	Infiltration Galleries & Tunnels				
9	309	Supply Mains				
10	310	Power Generation Equipment				
11	311	Power Pumping Equipment				
12	320	Purification Systems				
13	330	Distribution Reservoirs & Standpipes				
14	331	Trans. & Distrib. Mains & Accessories				
15	333	Services				
16	334	Meters and Meter Installations				
17	335	Hydrants			-	
18	336	Backflow Prevention Devices				
19	339	Other Plant & Misc. Equipment	1,000			1,000
20	340	Office Furniture and Equipment				
21	341	Transportation Equipment				
22	342	Stores Equipment				
23	343	Tools, Shop and Garage Equipment				7
24	344	Laboratory Equipment				
25	345	Power Operated Equipment				
26	346	Communications Equipment				
27	347	Miscellaneous Equipment				
28	348	Other Tangible Property				
29		TOTAL PLANT IN SERVICE (Add lines 1 - 28)	Bnter beg	ginning & end of y	ear totals on Pg	301,000 7, Line 1

Rev 3/02

Name: Teton Water & Sure

ACCUMULATED DEPRECIATION ACCOUNT 108.1 DETAIL

For Year Ended 2014

	SUB		Depreciation Rate	Balance Beginning	Balance End of	Increase or
	ACCT #	# DESCRIPTION	%	of Year	Year	(Decrease)
1	304	Structures and Improvements		State States		
2	305	Collecting & Impounding Reservoirs				
3	306	Lake, River & Other Intakes			1996 - A.	
4	307	Wells				
5	308	Infiltration Galleries & Tunnels				
6	309	Supply Mains				
7	310	Power Generation Equipment				
8	311	Power Pumping Equipment				
9	320	Purification Systems				
10	330	Distribution Reservoirs & Standpipes				1.1.1
11	331	Trans. & Distrib. Mains & Accessories				
12	333	Services				
13	334	Meters and Meter Installations			and the second se	
14	335	Hydrants				2.2
15	336	Backflow Prevention Devices		36		
16	339	Other Plant & Misc. Equipment		717	917	200
17	340	Office Furniture and Equipment				A Star
18	341	Transportation Equipment				
19	342	Stores Equipment				
20	343	Tools, Shop and Garage Equipment		Sec. Sec.		
21	344	Laboratory Equipment				
22	345	Power Operated Equipment	2. Section of the			
23	346	Communications Equipment				
24	347	Miscellaneous Equipment				
25	348	Other Tangible Property		1		
26	N. Star	TOTALS (Add Lines 1 - 25)	S. S	717	917	200

Enter beginning & end of year totals on Pg 7, Line 7

Name: Joton Wat & Sur

BALANCE SHEET

For Year Ended ______

		ASSETS	Balance Beginning	Balance End of	Increase or
	ACCT	# DESCRIPTION	of Year	Year	(Decrease)
1	101	Utility Plant in Service (From Pg 5, Line 29)	301,000	301,000	Ø
2	102	Utility Plant Leased to Others	Mark and a start of the		
3	103	Plant Held for Future Use	and the first of the		
4	105	Construction Work in Progress			
5	114	Utility Plant Aquisition Adjustment	3,142	3.142	Ø
6		Subtotal (Add Lines 1 - 5)	304.142	304,142	Ø
7	108.1	Accumulated Depreciation (From Pg 6, Line 26)	717	917	200
8	108.2	Accum. Depr Utility Plant Lease to Others			
9	108.3	Accum. Depr Property Held for Future Use		2933	
10	110.1	Accum. Amort Utility Plant in Service	2,304	Mason	629
11	110.2	Accum. Amort Utility Plant Lease to Others			
12	115	Accumulated Amortization - Aquisition Adj.	and the second second	18.5°	
13		Net Utility Plant (Line 6 less lines 7 - 12)	301 12)	300,292	(829)
14	123	Investment in Subsidiaries			
15	125	Other Investments	No.		
16		Total Investments (Add lines 14 & 15)			
17	131	Cash	23,774	12,313	(11, 461)
18	135	Short Term Investments			
19	141	Accts/Notes Receivable - Customers	(1144)	ϕ	1144
20	142	Other Receivables			
21	145	Receivables from Associated Companies			
22	151	Materials & Supplies Inventory	An Alberta		
23	162	Prepaid Expenses			A Carlos Carlos
24	173	Unbilled (Accrued) Utility Revenue			
25	143	Provision for Uncollectable Accounts			
26		Total Current (Add lines 17 -24 less line 25)	22,630	12,313	(10,317)
27	181	Unamortized Debt Discount & Expense			T
28	183	Preliminary Survey & Investigation Charges	al and		
29	184	Deferred Rate Case Expenses			
30	186	Other Deferred Charges			
31		Total Assets (Add lines 13, 16 & 26 - 30)	323,751	312,605	11,146

Teton Wate & Sewe

BALANCE SHEET

For Year Ended _______

		LIABILITIES & CAPITAL	Balance Beginning	Balance End of	Increase or
	ACCT #	# DESCRIPTION	of Year	Year	(Decrease)
1	201-3	Common Stock			
2	204-6	Preferred Stock			
3	207-13	Miscellaneous Capital Accounts	162,557	204,420	41,863
4	214	Appropriated Retained Earnings			
5	215	Unappropriated Retained Earnings	Ø	Ø	Ø
6	216	Reacquired Capital Stock			A A
7	218	Proprietary Capital	and and the state		
8		Total Equity Capital (Add Lines 1-5+7 less line 6)	162.557	204,420	41,863
9	221-2	Bonds			
10	223	Advances from Associated Companies			3
11	224	Other Long - Term Debt	283.959	236,604	(47.355)
12	231	Accounts Payable		a far har	
13	232	Notes Payable	300,000	300,000	ϕ
14	233	Accounts Payable - Associated Companies	and the second		
15	235	Customer Deposits (Refundable)	Ø	Ø	Φ
16	236.11	Accrued Other Taxes Payable	1.1.2.3		
17	236.12	Accrued Income Taxes Payable			1997 - 1997 - 1997 - 1997 - 1997 - 1997 - 1997 - 1997 - 1997 - 1997 - 1997 - 1997 - 1997 - 1997 - 1997 - 1997 -
18	236.2	Accrued Taxes - Non-Utility		a series and a	
19	237-40	Accrued Debt, Interest & Dividends Payable			
20	241	Misc. Current & Accrued Liabilities			
21	251	Unamortized Debt Premium			
22	252	Advances for Construction	Star Star Star		
23	253	Other Deferred Liabilities			
24	255.1	Accumulated Investment Tax Credits - Utility			and the second
25	255.2	Accum. Investment Tax Credits - Non-Utility		No. Carlos	
26	261-5	Operating Reserves	13,895	15,543	1,648
27	271	Contributions in Aid of Construction		A CARLER	
28	272	Accum. Amort. of Contrib. in Aid of Const. **			
29	281-3	Accumulated Deferred Income Taxes			
30		Total Liabilities (Add lines 9 - 29	597,854	552,147	45,707
31	TOTAL	LIAB & CAPITAL (Add lines 8 & 30)	760,411	756,567	(3,844)
		** Only if Commission Approved			

Name:

Toton Water & Serve


STATEMENT OF RETAINED EARNINGS


For Year Ended 2014

- 1 Retained Earnings Balance @ Beginning of Year
- 2 Amount Added from Current Year Income (From Pg 4, Line 32)
- 3 Other Credits to Account

Name:

- 4 Dividends Paid or Appropriated
- 5 Other Distributions of Retained Earnings
- 6 Retained Earnings Balance @ End of Year





CAPITAL STOCK DETAIL

		No. Shares	No. Shares	Dividends
7	Description (Class, Par Value etc.)	Authorized	Outstanding	Paid

DETAIL OF LONG-TERM DEBT

		Interest	Year-end	Interest	Interest
8	Description	Rate	Balance	Paid	Accrued
	Loan 1	6.258	111,604	8.645	Φ
	Loan 2	7.00 g	125,000	8,750	ϕ
					-

Toton Wate & Sense Name:

SYSTEM ENGINEERING DATA

For Year Ended 2014

Provide an updated system map if significant changes have been made to the system during the year. 1

2 Water Supply:

Rated Capacity	Type of Treatment: (None, Chlorine Fluoride	Annual Production	Water Supply Source (Well, Spring,
(gpm)	Filter etc.)	(000's Gal.)	Surface Wtr)
300	ChL		Well
20	ChL		well

-			
	Capacity (gpm)	Rated Capacity (gpm)Treatment: (None, Chlorine Fluoride Filter etc.)300CML	Treatment: Rated (None, Chlorine Annual Capacity Fluoride Production (gpm) Filter etc.) (000's Gal.) 300 CML

System Storage: 3

	Total Capacity 000's	Usable Capacity 000's	Type of Reservoir (Elevated,Pres-	Construction (Wood, Steel
Storage Designation or Location	Gal.	Gal.	urized, Boosted)	Concrete)
Storage Designation or Location Water Tank	500	500	Elaakd	Skel
		Ω.		

(Duplicate form and attach if necessary. Asterisk facilities added this year.)

Name:	Tetan	Water	Ł	Senter	

SYSTEM ENGINEERING DATA (continued)

For Year Ended

4 Pump information for ALL system pumps, including wells and boosters.

Designation or Location & Type of Pump**	Horse Power	Rated Capacity (gpm)	Discharge Pressure (psi)	Energy Used This Year
Well #1 - Goulds 7 CLC	40	350	87	
Well #2 - Goulds SRWAL	7.5	90	62	

** Submit pump curves unless previously provided or unavailable. Asterisk facilities added this year. Attach additional sheets if inadequate space is available on this page.

5	If Wells are metered: What was the total amount pumped this year?	51,707,400
	What was the total amount pumped during peak month? What was the total amount pumped on the peak day?	484 400
6 7	If customers are metered, what was the total amount sold in peak month? Was your system designed to supply fire flows?	NA Ver
	If Yes: What is current system rating?	
8	How many times were meters read this year? During which months?	NA
9	How many additional customers could be served with no system improvements except a service line and meter? How many of those potential additions are vacant lots?	395
10	Are backbone plant additions anticipated during the coming year? If Yes, attach an explanation of projects and anticipated costs!	NO
11	In what year do you anticipate that the system capacity (supply, storage or distribution) will have to be expanded?	anknown

Name:

Cton Wate & Seur

SYSTEM ENGINEERING DATA

(continued)

For Year Ended

FEET OF MAINS

1	Pipe	In Use Beginning	Installed During	Abandoned During	In Use End of
	Size	Of Year	Year	Year	Year
	4"	150			150
	6"	400			400
	8"	50,000			50,000
	15"	5,600			5,600
	16"	1,700			1,700

CUSTOMER STATISTICS

		Number of Customers		Thousands of Gallons Sold	
		This	Last	This	Last
		Year	Year	Year	Year
2	Metered:				
2A	Residential				
2B	Commercial				
2C	Industrial				
3	Flat Rate:				
ЗA	Residential	280	280		
3B	Commercial	4	Ч		
3C	Industrial				
4	Private Fire Protection				
5	Public Fire Protection				
6	Street Sprinkling	н 2			
7	Municipal, Other				
8	Other Water Utilities				
	TOTALS (Add lines 2 through 8)	284	284		

CERTIFICATE

State of Idatio) <u>County of Teton</u>) ss	
WE, the undersigned Jon Pina	vdi
of the Ictor Water & Serve	Company
of the <u>Con water a</u> second utility, on our oath do severally say that the foregoing report h	
from the original books, papers and records of said utility; that	
declare the same to be a correct statement of the business a	nd affairs of said utility for the period
covered by the report in respect to each and every matter and	d thing therin set forth, to the best of our
knowledge, information and belief.	()
	(Chief Officer)
	(Officer in Charge of Accounts)
Subscribed and Sworn to Before Me	
this 3 day of April, 2017	
	JANET PALERMO - NOTARY PUBLIC COUNTY OF STATE OF
NOTARY PUBLIC	TETON WYOMING S
My Commission Expires 11 1 2020	-
	gdk/excel/jnelson/anulrpts/wtrannualrpt